Home Learning Year 3

Week beginning 15.06.20

CHAT - Our Jigsaw topic this half term is Changing Me and our value for June is Kindness

Piece 1 – How Babies Grow

How do you feel when you see a baby or a baby animal? What does it make you think of? How might it feel to have a new baby brother or sister?

What is the role of a parent to a baby, whether it be human or animal? Often we think of young babies (both animal and human) being birthed and cared for mostly by a mother. Is this always the case?

How have you changed since you were a baby? Create a timeline of how you have changed using photographs. Label them to show how old you were and how you changed.

You may recognise the animals below, but do you know what they are called when they are babies?

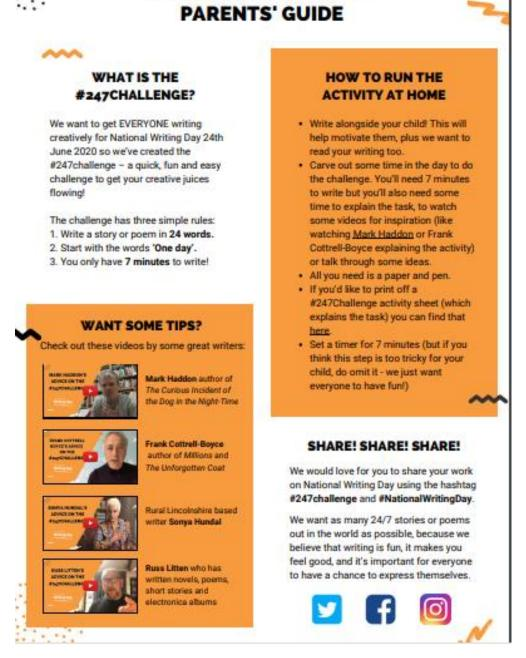


PLAY

National Writing Day - Wednesday 24th June

Wednesday is National Writing Day and we would like you to take part in the **#247 writing challenge.** Your task is to write a **story or a poem** that begins with **One day,** using just **24 words** and to only give yourself **7 minutes to write** it! Have a think and jot down some ideas before you begin.

#247CHALLENGE



Email your writing to Mrs Herron and be in with a chance of it being posted on the Year 3 Purple Mash Blog!

Sports Day!

Lock down has meant that we have not been able to have our usual sports day fun at school this year, but fear not, as we have a **Virtual Sports Week** this week. Below you will see an activity to complete each day and a space to write in your score. At the end of the week, send your sheet in to Mrs Herron via Purple Mash email and a reward will be emailed back to you!

There are videos to show you how to complete the activities on Facebook and Youtube (available from Monday) just follow these links:

https://www.facebook.com/fairlandsprimaryschool

https://www.youtube.com/channel/UCvY7f1nF-E0pG8KqImhK07w

Everyone is taking part in the spots week fun, whether they are learning from home or are in school, and the PE team can't wait to see how everyone gets on!



Online learning activities

ENGLISH


This week we are looking at similes and metaphors.

Can you remember what similes and metaphors are? Try and write an example of each.

First

Complete the lesson 1 activities here:

https://www.bbc.co.uk/bitesize/articles/zmmpscw



Next

Head over to www.educationcity.com and check out the my city activity

<u>Finally</u>

Complete the lesson 2 and activities here:

https://www.bbc.co.uk/bitesize/articles/zmg6pg8

Don't forget!

Whenever you complete a piece of written work and submit it to us in an email or through Purple Mash, it must still be properly punctuated! Make sure you are using capital letters and full stops effectively in every piece of written or typed work you complete.

Spellings

Practise your spellings in different ways. Ask someone at home to test you and then email Mrs Herron with your spelling test result.

simile	metaphor	kindness	subtraction
support	create	creation	challenge
natural	nature	ocean	protect
centre	position	potatoes	separate
calendar	library	mention	popular



READ

We are still reading Clean Sweep.

Earth is a mess with rubbish piled high and pollution everywhere. Mark and Lisa discover an alien determined to make the world a better place to live in.

In your **Purple Mash 2Dos** you will find chapter five to read and two activities to complete.

MATHS

What can you remember?

Use your previous learning to try these challenges.

Challenge 1

Jane is standing in a queue.

There are 5 people in front of her.

There are 2 people behind her.

How many people are in the queue?



Challenge 2



Rosie gives Mo 25 pence

How much more money does Rosie have than Mo now?

Challenge 3

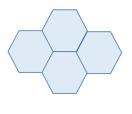
lf

Challenge 4

The perimeter of this regular hexagon is 42 cm.



Four of these hexagons are put together to make this shape.



What is the perimeter of the shape?

Continued Learning

What is the value of the blue square?

This week we are continuing to work with money.

= 100

<u>Lesson 1 – adding money</u>

Watch the video and try the tasks on the BBC bitesize daily lesson..

Follow this link:

https://www.bbc.co.uk/bitesize/articles/zkwfvk7

Lesson 2 – subtracting money

Watch the video and try the tasks on the BBC bitesize daily lesson..

Follow this link:

https://www.bbc.co.uk/bitesize/articles/z6btpg8

Want More?

Practise your tables on TTRockstars. https://play.ttrockstars.com/

Go back through our blogs and practise a superhero of your choice.

HAVE FUN!